

LAPLAND



GAMESHOWS MANUAL

A gameshow that focuses on Christmas games, frustration and childhood memories

EQUIPMENT

Bells, Fairy Lights, Answer Sheets, Pens, Charade Sheets, Chocolate Bars, Hat, Scarf and Gloves for each participating table.

HOW TO PLAY

This game show is similar to the old school Generation Game, where there are different rounds of challenges to complete.

Host this as a game show and include all the elements of how a game show should be run

The teams are comprised of the guests sitting at each table.

Each table can give themselves a team name. The host can note down all the teams and update the scores throughout the game show.

RUNNING THE EVENT

Round One: Christmas Charades

Performed by the host. The first table to ring their bell and correctly guess what you are acting out wins the points. The charades can include:

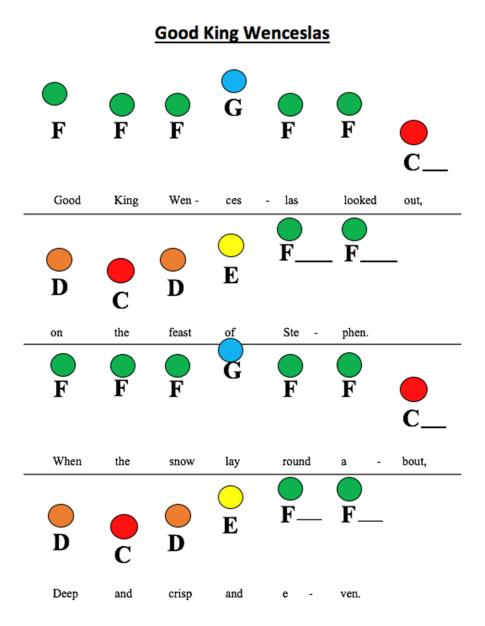
- Wrapping a present
- Pulling a cracker
- Kissing under mistletoe
- Building a snowman
- Decorating the tree
- Sledging
- Santa in the sleigh
- Rudolph
- Eating a mince pie
- Hanging the stocking
- Basting the turkey

Round Two: Bell Ringing Challenge:

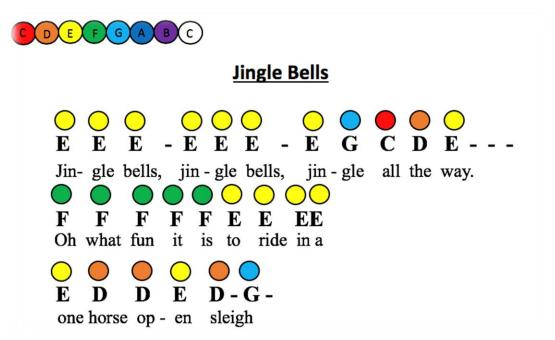
- Each table has a set of numbered/coloured bells (see the scale below). The host will call the colours or letters out, and the guests on that table ring the number/colour that is called. The song is broken down into three sections and after each section the table have to guess what the song is by writing it down. After all three sections have been performed the final guesses are written down, and answers are handed in. The host checks the scores and if they guessed the song correctly after the first section they score the most points, on the second go less points and so on...ie:
- •1st guess: 10 points
- •2nd guess: 7 points
- •3rd guess: 3 points

Red = C, Orange = D, Yellow = E, Green = F, Light Blue = G, Blue = A, Purple = B, White = C

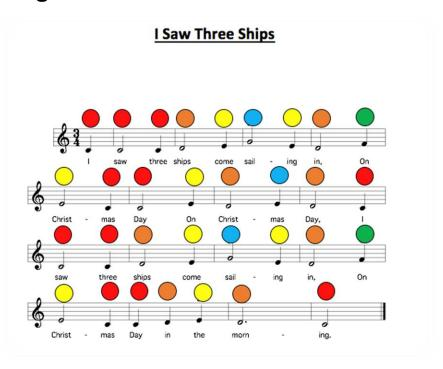
Christmas Song One:



Christmas Song Two:



Christmas Song Three:



Round Three: Finish the Christmas Cracker:

The host will read out a joke and the guests have to guess the punchline. You can either do this with the bells, or do it for all to write down. The bells however keeps the game show alive. Points can be awarded for the funniest answer and/or the correct answer.

The Jokes

What does Santa suffer from if he gets stuck in a chimney? *Claustrophobia!*

Why did Santa's helper see the doctor? Because he had a low "elf" esteem!

What do you get if you cross Santa with a duck? A Christmas Quacker!

What says Oh Oh Oh? Santa walking backwards!

What do Santa's little helpers learn at school? *The elf-abet!*

What do elves eat for breakfast? *Frosted Flakes!*

What do you call Rudolph with lots of snow in his ears? Anything you want, he can't hear you!

What did Mrs Claus say to Santa when she looked out the window? It looks like rain dear?!

What do you get when you cross a snowman with a Vampire?

Frostbite!

What do snowmen eat for lunch? *Iceburgers!*

Who hides in the bakery at Christmas? A mince spy!

Finish the Christmas Cracker:

How does Christmas Day end? With the letter 'Y'

What athlete is warmest in winter? A long jumper!

What do you get if you eat Christmas decorations? *Tinsilitis!*

What's the best thing to put into a Christmas Cake? *Your teeth!*

What do you get if you cross a bell with a skunk? Jingle Smells!

Round Four: Fairy Light Untangle:

Each table gets a bunch of table lights to untangle. The first table to untangle them and ring their bells on their table wins. They have to show the host the lights are all untangled. Ask the guests to stand in a line and stretch out the lights for everyone to see.

Round Five: Christmas Boggle:

This is the final challenge where the table have to eat a chocolate bar. However there are rules:

- •Only one person can eat at a time on the sound of the bell.
- •They have to cut off only one square at a time.
- •They have to eat the chocolate square after cutting it.
- •They must be wearing a hat, scarf and gloves every time they are allowed to cut.
- •When the bell rings they have to switch people
- •The host is in control of when the bell rings. Set a time limit of about 3 minutes so it doesn't get boring and the host can ring the bell whenever they would like to. Obviously give some time between certain rings as they have to get all the props on before they can cut. As soon as that bell rings they have to stop and move on to the next person.
- •If the guest cuts off a square before the bell rings they still have to change person.
- •The winner is the table who has eaten the most amount of chocolate. Whichever team has the most amount of wins/points at the end of the entire game show.
- Present the winning team with bows and applause etc and present any prizes if able.

Test your general knowledge and see what you can remember what happened in 2024!

EQUIPMENT

- Answer sheets
- Pens
- Paper for drawings

HOW TO PLAY

- This is played in teams, at the tables at which they are sat.
- This is like a quiz but a bit more interactive.
- It will have rounds that will include:
 - Music Finish the song lyric
 - Trivia Questions about the year
 - Physical Challenges More for the kids
- Keep this lively and fun for all
- There will be 2 questions per month leading up to December,
 where this month will include a finale round.
- Each month consists of 1 quiz question and 1 question that is an interactive round for kids.

JANUARY

Q1. In January 2024, the nation was gripped by ITV's "Mr Bates vs the Post Office", but who played the lead role of Mr bates?

Toby Jones

Q2. (Audio Clip Required)

Can you name the singer who sang this sang and made a comeback in the charts this month?

Sophie Ellis-Bextor

FEBRUARY

Q1. Name the film which was released on February 2nd...

"****** is the endearing and uplifting story of a family of ducks whose journey south for the winter takes several unexpected and exciting turns".

Migration

Q2. In February, Danny Jones won the ITV television series 'The Masked Singer' but who is our greatest Performer here tonight?

Pick one person from each team to demonstrate a winning dance move or Singing Talents (Audio Clip Required)

MARCH

Q1. On 5th March, What social Media accounts went down, leading to a flood of jokes on Twitter?

Facebook and Instagram

Q2. Nominate one person from each team to race in the March of the Lapland Penguin, (*legs & heels together, toes out, arms straight down by your side*). Which Penguin will waddle their way to a win?

APRIL

Q1. Which Musical Artist made the cover of TIME100's list of the world's most influential people?

Dua Lipa

Q2. The Football Euros final was between England and what other team?

Spain (Audio Clip Required)

MAY

Q1. Who represented the UK in this years Eurovision song contest?

Olly Alexander

Q2. Listen carefully to this Netflix series theme song, Can you name this two-part Series? (Audio Clip Required)

Bridgerton

JUNE

Q1. Who won Britains Got Talent this month?

Sydnie Christmas

Q2. Listen to this audio clip, Can you name the presenter who has iconic laugh? (Audio Clip Required)

Alison Hammond

JULY

Q1. On the 26th July the Olympics' started, but where were they held?

Paris

Q2. Which iconic Peformer ended the opening cermony with a song from on top of the Eiffel Tower?

(Audio Clip Required)

Celine Dion

<u>AUGUST</u>

Q1. Which singer will conclude *The Eras Tour* on August 17 in London?

Taylor Swift

Q2. Name the Artist perfoming this song title "August"

(Audio Clip Required)

Taylor Swift

SEPTEMBER

Q1. Which iconic band performed this song?

(Audio Clip Required)

Earth, Wind & Fire

Q2. The Rugby World Cup was won by New Zealand this year. Make up your own Christmas Haka in your teams.

(No Audio Clip Required)

OCTOBER

Q1. Which Spooky Hollywood film features this song?

(Audio Clip Required)

Beetlejuice

2. In October we celebrate Halloween but which team can pull the scariest face?

(No Audio Clip Required)

NOVEMBER

Q1. What date was Moana 2 released into the cinema?

27/11/2024

2. November is the time for Fireworks... can your team show us your very own professional Firework display, using your bodies and voices?

(No Audio Clip Required)

DECEMBER

Q1. Its December, which means it's time to put up our Christmas trees! But which country gives a huge Christmas tree to the UK every year as a gift to display in Trafalgar Square?

A1. Norway

Q2. Which team can show us the loudest and the fastest what my true love gave to me on 9th day?

A2. 9 Ladies Dancing

Snowing Me Snowing You

This is a modern twist on "Mr and Misses" with two families. Let's see how close their family circle really is...

EQUIPMENT

- Clip board with snowing me Snowing you questions
- A score keeper
- White Boards and Markers/ Paper and pen/ 4x Chairs

PRIOR TO THE EVENT

Make sure that you have pre-selected your two families, who you know are good fun (if you are doing pre-selection) and make sure that they know exactly what is going to happen.

HOW TO PLAY

- This is played with two families (two Adults, 2 Children in each family).
- Introduce all members of the family and ask a couple of questions how much would you say you know your family etc etc.
- Explain what happens-
 - Two members of the family will go head-to-head to answer a series of questions.
 - If their answers match, they will receive 10 points
 - The family at the end with the most points will win!!
- Keep this lively and fun for all- refer to the score keeper throughout to see the scores on the doors
- The Last round consist of the whole family, so make sure there is spaceaudience will decide the winner of this round.

Snowing Me Snowing You

Family A:

1. Adult 1 & Adult 2

Who in the family, is always the last to get out of bed on Christmas day?

2. Kid 1 & Kid 2

Which of the adults dresses best at Christmas?

3. Adult 1 & Kid 1

On a scale of 1-10, how good is (adult) Christmas singing? (Get them to sing the song)

4. Adult 2 & Kid 2

What is something (adult) will always say on Christmas day?

5. Adult 1 & Kid 2

What does (Adult) do straight after Christmas dinner?

6. Adult 2 & Kid 1

Which is (kid) favourite Christmas film?

7. Adult 1 & Kid 1

How would you describe your adults Christmas Dinner?

- 1. Burnt Potato
- 2. Soggy Yorkshire
- 3. Top of the Tree
- 4. Christmas Nothing Special

Snowing Me Snowing You

Family B:

1. Adult 1 & Adult 2

Which member of the family is most likely. to be put on the naughty list? (Find out why)

2. Kid 1 & Kid 2

Which member of the family has the best Christmas jokes? (Get them to tell them)

3. Adult 1 & Kid 1

What date does your family put up Christmas decorations?

4. Adult 2 & Kid 2

Who's the best at Christmas games?

5. Adult 1 & Kid 2

What is (adult) favourite food at Christmas dinner?

6. Adult 2 & Kid 2

What is (Kid) favourite Christmas song?

(Get them to sing it- Extra Points?)

7. Kid 1 and Kid 2

How would you describe your adults at Christmas?

- 1. Joy to the world
- 2. Barr Humbug
- 3. The 12 days of not bothered
- 4. I wish it could be Christmas everyday

FINAL ROUND:

Each family to create nativity scene. funniest (best) wins. Get the Audience to vote!

ROCKIN AROUND THE CHRISTMAS TREE

This interactive team based host night, will get everyone in the Christmas Spirit!

Divide your audience into two teams, with each host leading a side-the aim of the game is to get the room Rocking–Around The Christmas Tree!

ROUND 1: INTRO-HO-HO!

Can you guess the name of the song just from the intro?

- Play each of the four short stings, alternating between each team, if the team guesses correctly their go they collect ten points, if they fail and the alternate team succeed they pick up five.

Deck The Halls (00:00 – 00:04)
Feliz Navidad (00:00 – 00:08)
Mistletoe and Wine (00:00 – 00:10)
Santa Baby (00:00 – 00:05)

ROUND 2: LYRIC BLEEP

Sing the bleeped out lyrics correctly!

- Alternate between the teams-the loudest team wins.

The Twelve Days Of Christmas (00:22 - 00:27) Let it snow (00:00 - 00:20) Rudolph the Red Nose Reindeer (00:00 - 00:19)

Rockin Around The Christmas Tree

ROUND 3: WRONG WAY DOWN THE CHIMNEY!

Reversed, and sped up clips-first team to guess correctly wins!

- Alternate between the teams—this can be tricky! 10 points if they guess correctly, 5 points if the other team 'steals'.

Last Christmas
Jingle Bells
Joy to the World
O Come All Ye Faithful

ROUND 4: IT'S CHRISTMAS MIME!

One member from each team gets up to listen to headphones—mimes out song for team to guess. Once the team guesses—they must sing loud and proud to collect the points.

Driving Home for Christmas Frosty the Snowman Step into Christmas Walking in the Air

Rockin Around The Christmas Tree

ROUND 5:KEEP IN TIME!

We play the entire song—there's a blank for each team, and the final chorus will all be sung together-but which team will fill in the blanks and which will lose their timing...

Wish It Could Be Christmas Everyday So Here It Is Merry Xmas

ROUND 6: CHRISTMAS BALL!

Which team has got the best dance moves-up on your feet and the best dancers win!

Bonus points on offer for the most creative moves!